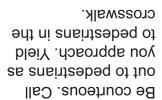
direction as traffic. and laws. Ride in the same Obey all traffic signs, signals



persons riding bicycles. Traffic laws apply to

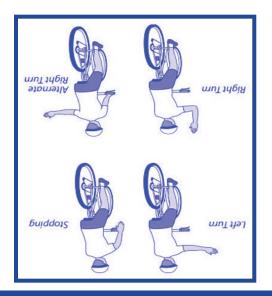




rear reflector. It's the law. headlight and taillight or red At night you should have a Wear bright clothes. Be visible day or night.



- 5. Use hand signals when turning. using it.
- 4. Lock your bike when you are not always with traffic.
- 3. Ride on the correct side of the road, is available.
- 2. Always ride in the bike lane when one
- 1. Always wear a helmet. It's the law.



#### stengte Hand Stengte



always facing traffic.

- Walk on the correct side of the road,
  - 2. Don't walk on train tracks. CLOSSWAJKS.
  - 1. Cross the street at intersections or

### pedestrians.

- 3. Always look out for bicyclists and
  - Lollow posted speed limits. a motor vehicle.
- send text messages while operating J. It is illegal to use a cell phone or to



emergency vehicles.


need to hear oncoming traffic and

- 7. Do not wear headphones. You
- 6. Be aware of your surroundings. and make as much noise as you can.
- 5. If you feel you are in danger, run away
  - 4. Walk with a friend or in a group. crossing the street.
  - 3. Look left, right, and left again before (yards, cars, toys, plants).
    - 7. Be respectful of others' property
      - Make eye contact with drivers.

# stelloyoid sqiT ytoles

### Brochure Highlights

- Walking and biking routes to school and landmarks.
- Locations of sidewalks, signals, bike lanes and crosswalks.
- Bicycle, pedestrian and general safety tips.
- Bicycle hand signals.



"All of us from Anderson Middle School hope that you will use this safety guide to be safe in our community." Mrs. Dillstrom's elective class Spring 2010

"The Safe Routes to School project has been instrumental and educational in the students learning first hand the process of how to assess safer routes to school, speak publicly and develop a safety quide for all students and residents in the Anderson community."

Jason Provence, Assistant Principal, Anderson Middle School

# (213416W) andittaba9

### How You Can Get Involved

- Encourage youth to walk and bike to school.
- Coordinate and promote Walk to School Day.
- Try using Mill Street as a drop-off and pick-up site, it's safer and quicker!
- Be a role model by walking and biking in your neighborhood.

For more information contact: Barbara Jackson, 378-6060 or Christine Haggard, 225-3763

#### Safe Routes to School Partners













Cougar Tracks, Anderson Safety Guide highlights safer routes in the area. Pedestrians and cyclists must make their own evaluation of traffic and road conditions and plan routes appropriate to conditions and to their skills. Cascade Union Elementary School District, Anderson Middle School, the County of Shasta, the City of Anderson, Anderson Partnership for Healthy Children and HEAC do not endorse or assume responsibility or liability for the condition of any of the traffic or road locations described in this guide.

## soft pases

### COUGAR TRACKS Anderson Safety Guide and Map





Safe Routes to School Project with Anderson Middle School

